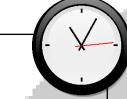


SIS Arabic Language – One page guidance for teachers

To give students a core foundation to the Arabic language, introducing to them the fundamental principles of the language and preparing them for the Arabic GCSE

Basic lesson structure:



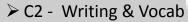
- L/O 5 mins
- Key vocab 10 mins
- Introduce topic via book 10 mins
- Classwork 20 mins
- Key learnings 5 mins
- Homework 5 mins

Activity ideas:

- Flashcards
- Role plays
- 3-d models
- Posters
- Hangman
- Quiz (G vs. B)

Areas of focus by class:





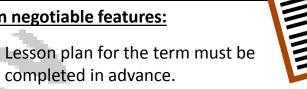
- ➤ C3 Writing, Vocab & Basic sentences
- > C4 Vocab & Translation
- > C5 Vocab, Basic comprehension, Basic speaking
- ➤ C6 GCSE part 1 syllabus (knowledge)
- > C7 GCSE part 2 syllabus (knowledge)
- ➤ C8 Passing Arabic GCSE (skills)

Key resources (available):



- Weekly lesson objective
- Vocab lists for each class
- Progress monitoring template
- Arabic textbook (c/w & h/w)

Non negotiable features:



- Children need to write down the topic and date in their books each lesson.
- Homework and classwork to be marked/initialled at least once a month.
- Vocab learning to be tested bi-weekly and to be logged on progress tracking sheet.
- Children must complete mid-year assessments and results to be logged on progress tracking sheet.

For further support:

Email Arabic subject lead/BIC



